

Aberforth Split Level Income Trust plc Monthly Factsheet

30 September 2019

Fund structure

The Fund is a split capital investment trust – a type of investment company, or collective investment fund – with Premium (Ord) & Standard (ZDP) share listings on the Main Market of the London Stock Exchange.

Manager: Aberforth Partners

The Fund is managed by Aberforth's investment team of seven fund managers:

Sam Ford	Jeremy Hall
Euan Macdonald	Keith Muir
Peter Shaw	Christopher Watt
Alistair Whyte	

Further information on the investment team is available at www.aberforth.co.uk.

Investment universe: NSCI (XIC)

The Fund's primary investment universe is the Numis Smaller Companies Index (excluding Investment Companies). This index is rebalanced every January and its profile at the date of this Factsheet was:

Number of companies	342
Total market value	£149bn
Largest constituent	£2.1bn
Largest constituent if index rebalanced at Factsheet date	£1.6bn

Key Fund information

10 / 10 11 11 11 11 11 11 11 11 11 11 11 11	
Total investments	£213m
Number of investments	64
Active share	81.4%
Gearing - ZDP shares	£51m
Net gearing	30.1%
Total net assets	£164m
Ord share NAV	85.94p
Ord share price	74.25p
Ord discount/(premium)	13.6%
ZDP share NAV (Accounts basis)	107.59p
ZDP share price	108.50p
ZDP discount/(premium)	(0.8%)

Fees & charges

Management fee* (12m to 30 Jun 19)	0.98%	
Performance fee	None	
Ongoing charges	1.18%	
(at 30 Jun 19 & includes Management fee)		

^{*} Further details of the Management fee are available at www.aberforth.co.uk.

Yield & dividends (Ord)

Yield	5.6%
1 st interim dividend (paid 7 Mar 19)	1.45p
2 nd interim dividend (paid 30 Aug 19)	2.71p
Special dividend (paid 30 Aug 19)	0.19p

Objective

The Fund's objective is to provide Ordinary (Ord) shareholders with a high level of income, with the potential for income and capital growth, and to provide Zero Dividend Preference (ZDP) shareholders with a pre-determined final capital entitlement of 127.25p per ZDP share on the planned winding up date of 1 July 2024.

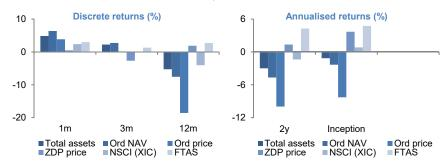
Investment style: Value

Aberforth are value investors who buy shares in companies that they calculate to be selling below their intrinsic value. This is determined through detailed financial and industrial analysis, combined with a valuation approach that focuses on both stockmarket and corporate worth.

Investment performance (annualised total returns)

Growth (%)	1m	3m	6m	1у	2 y	Inception
Total assets	4.8	2.2	1.5	-5.3	-3.0	-1.2
Ord NAV	6.3	2.7	1.5	-7.6	-4.7	-2.3
Ord price	3.8	0.1	-9.3	-18.6	-10.0	-8.3
ZDP price	0.5	-2.7	0.5	1.9	1.3	3.7
NSCI (XIC)	2.3	0.0	1.6	-4.1	-1.4	0.8
FTAS	3.0	1.3	4.6	2.7	4.3	4.7

Notes: 1m, 3m & 6m returns not annualised; Inception = 30 Jun 17; FTAS = FTSE All-Share Index.



Investment commentary

After a weak August, equities rallied amid easing fears over trade war escalation. The NSCI (XIC) returned 2.3%, which lagged the FTSE All-Share's 3.0%: sterling's strength was more helpful for larger companies. The Fund's return was 4.8%.

September witnessed a momentum reversal in stockmarkets around the world, as the winners in the earlier part of the year faltered and the erstwhile laggards performed better. The value investment style benefited from this phenomenon, though, among UK small caps, value's fortunes had started to improve early in the third quarter. This has helped the fund to offset the impact of the Woodford saga on less liquid asset classes. The Fund's continued bias towards the NSCI (XIC)'s "smaller small" companies, while hindering recent performance, contributes to extreme portfolio valuations: the Aberforth standard value portfolio's PE has never been lower relative to the NSCI (XIC)'s in its 29-year history.

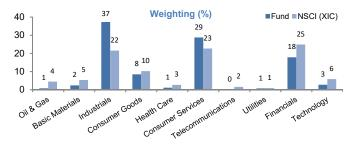
Turning to stocks, there was further evidence of the uptick in corporate activity noted in previous commentaries. This benefited industrial textile manufacturer Low & Bonar, which responded to a takeover bid from German competitor Freudenberg. Rank, a gambling company, was buoyed by the UK Gaming Commission clearing its offer for Stride Gaming. Elsewhere, International Personal Finance reversed some of the previous month's poor performance and Vitec, the photography supplier, rallied having reported in line results during August. In terms of detractors, Keller is the only one worthy of mention. The specialist contractor's share price was affected by a lacklustre trading update.

Top 10 equity investments

Name	Activity	%
Brewin Dolphin Holdings	Private client fund manager	2.9
RM	IT services for schools	2.7
Go-Ahead Group	Bus & rail operator	2.7
Bovis Homes Group	Housebuilding	2.7
Morgan Advanced Materials	Manufacture of carbon & ceramic materials	2.6
Vesuvius	Metal flow engineering	2.5
Vitec Group	Photographic & broadcast accessories	2.4
Anglo Pacific Group	Natural resources royalties	2.4
Essentra	Filters & packaging products	2.4
Northgate	Van rental	2.4

Aberforth Split Level Income Trust plc Monthly Factsheet September 2019

Sector exposure



Gearing

The Fund's Ord shares are geared by the capital entitlement of the ZDP shares which will rise continuously until the planned winding up date of 1 July 2024. The net gearing figure shown in the Key Fund information section is the percentage by which the total value of investments exceeds the total net assets.

Hurdle rates & redemption yields

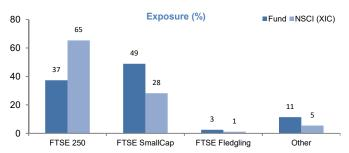
The Fund's latest hurdle rates and redemption yields are available from the AIC website at www.theaic.co.uk; select Statistics, then ZDP Analytics.

Data sources & calculations

All data supplied by Aberforth, except NSCI (XIC) data (from Numis/Paul Marsh and Elroy Dimson – London Business School) and FTSE data (from FTSE International Limited).

Performance returns are total returns after all expenses and assume reinvestment of dividends. Yield is based on the Fund's trailing 12 months' dividends (excluding Specials). Active share is a measure of how the Fund's portfolio differs from the NSCI (XIC). Small companies are represented by the NSCI (XIC). Large companies are represented by the FTAS.

Size exposure



Security codes & other information

Ord shares	ZDP shares	Other information
SEDOL: BYPBD39	SEDOL: BYPBD51	Launched: 3 Jul 17
ISIN: GB00BYPBD394	ISIN: GB00BYPBD519	Next year-end: 30 Jun 20
TIDM: ASIT	TIDM: ASIZ	LEI: 21380013QYWO82NZV529
Shares in issue: 190,250,000	Shares in issue: 47,562,500	Planned winding-up: 1 Jul 24
Market value: £141m	Market value: £52m	

Subscribe & contact

If you wish to subscribe to this Factsheet, or have any queries regarding its content, please contact Aberforth's Investor Support team:

(T) 0131 220 0733 (E) investors@aberforth.co.uk

Risk warnings

Capital may be at risk as the value of investments may go down as well as up and is not guaranteed; therefore investors may not get back the amount originally invested. Past performance is not a guide to future performance, nor a reliable indicator of future results or performance.

Investments in shares of smaller companies are generally considered to carry a higher degree of risk as the market for their shares may be less liquid than that for shares of larger companies, making shares of smaller companies more difficult to buy and sell.

The performance of shares of smaller companies may be more volatile than the shares of larger companies over short time periods; therefore investors should regard such investments as long term.

There can be no guarantee that the investment objective of the Fund will be achieved or provide the dividends and returns sought by the Fund.

An investment in the Fund is only suitable for investors who are capable of evaluating the merits and risks of such an investment and who have sufficient resources to be able to bear any losses which may arise from such an investment (which may be equal to the whole amount invested). Such an investment should be regarded as long term in nature and complementary to existing investments in a range of other financial assets and should not form a major part of an investment portfolio.

An investment trust is a public limited company, the shares of which are traded on the Main Market of the London Stock Exchange. Accordingly, the ability of shareholders to sell their shares will be dependent on the market price of the shares. The shares may trade at a discount or premium to their net asset value.

Investment trusts may borrow money in order to make further investments. This is known as gearing. The effect of gearing can enhance returns to shareholders in rising markets but will have the opposite effect on returns in falling markets.

The Fund's Ordinary shares (Ords) are geared by the Zero Dividend Preference shares (ZDPs) and rank for repayment of capital after the ZDPs and any creditors of the Fund. A positive net asset value for the Ords will be dependent upon the Fund's assets being sufficient to meet the prior capital entitlements of the holders of the ZDPs. The Ords should therefore be regarded as carrying above average risk. The ZDPs are not a protected or guaranteed investment. In particular, should the Fund be wound up prior to its planned winding up date, holders of ZDPs would only receive their accrued capital entitlement to the date of winding up - which would be less than the final anticipated capital entitlement of the ZDPs.

Aberforth Partners LLP does not provide retail investors with investment advice.

This document has been issued for information purposes only. It does not contain any investment recommendations or an invitation to invest in the Fund. Investors should seek advice from an authorised financial adviser prior to making investment decisions.

FTSE® is a trade mark of the London Stock Exchange Group companies and is used by FTSE International Limited under licence. All rights in the FTSE indices and/or FTSE ratings vest in FTSE and/or its licensors. Neither FTSE nor its licensors accept any liability for any errors or omissions in the FTSE indices and/or FTSE ratings or underlying data and no party may rely on any FTSE indices, ratings and/or underlying data contained in this communication. No further distribution of FTSE data is permitted without FTSE's express written consent. FTSE does not promote, sponsor or endorse the content of this communication.