

# Aberforth Smaller Companies Trust plc Monthly Factsheet

## 31 August 2019

#### Fund structure

The Fund is an investment trust – a type of investment company/collective investment fund – with a Premium share listing on the Main Market of the London Stock Exchange.

#### Manager: Aberforth Partners

The Fund is managed by Aberforth's investment team of seven fund managers:

Sam Ford	Jeremy Hall
Euan Macdonald	Keith Muir
Peter Shaw	Christopher Watt
Alistair Whyte	

Further information on the investment team is available at <a href="https://www.aberforth.co.uk">www.aberforth.co.uk</a>.

#### Benchmark: NSCI (XIC)

The Fund's benchmark and primary investment universe is the Numis Smaller Companies Index (excluding Investment Companies). This index is rebalanced every January and its profile at the date of this Factsheet was:

Number of companies	344
Total market value	£147bn
Largest constituent	£2.1bn
Largest constituent if index rebalanced at Factsheet date	£1.5bn

#### Key Fund information

Total investments	£1,213m
Number of investments	78
Active share	78.2%
Gearing - bank debt in use	£17m
Net gearing/(liquidity)	1.2%
Total net assets	£1,199m
Ordinary shares in issue	89,879,066
NAV	1,333.61p
Share price	1,178.00p
Discount/(premium)	11.7%
Market value	£1,059m
Launch date	10 Dec 90
Next year-end	31 Dec 19

#### Fees & charges

Management fee*	0.74%	
(12m to 31 Dec 18)		
Performance fee	None	
Ongoing charges	0.79%	
(at 31 Dec 18 & includes Management fee)		

<sup>\*</sup> Further details of the Management fee are available at <a href="https://www.aberforth.co.uk">www.aberforth.co.uk</a>.

#### Yield & dividends

Yield	2.6%
Interim dividend (paid 30 Aug 19)	10.00p
Final dividend (paid 7 Mar 19)	20.75p
Special dividend (paid 7 Mar 19)	7.75p

## **Objective**

The Fund's objective is to achieve a total return greater than that of the NSCI (XIC) over the long term by investing in a diversified portfolio of small UK quoted companies.

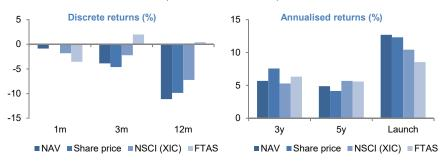
## **Investment style: Value**

Aberforth are value investors who buy shares in companies that they calculate to be selling below their intrinsic value. This is determined through detailed financial and industrial analysis, combined with a valuation approach that focuses on both stockmarket and corporate worth.

# Investment performance (annualised total returns)

Growth (%)	1m	3m	12m	Зу	5у	Launch
NAV	-0.9	-3.9	-11.2	5.7	4.9	12.7
Share price	-0.1	-4.6	-9.9	7.6	4.1	12.3
NSCI (XIC)	-1.8	-2.2	-7.2	5.3	5.7	10.4
FTAS	-3.6	2.0	0.4	6.3	5.6	8.5

Notes: 1m & 3m returns not annualised; Launch date = 10 Dec 90; FTAS = FTSE All-Share Index.



## **Investment commentary**

The effects of the trade war continue to emerge, with Germany's export-oriented economy perhaps the most significant victim to date. The uncertainty of Brexit brings additional uncertainty to UK assets. The FTSE All-Share's return was -3.6%, which compares with -1.8% for the NSCI (XIC). The Fund proved slightly more resilient with a -0.9% return, aided by a better month for the value investment style. Size exposure was, however, unhelpful: the share prices of "smaller small" companies, presently favoured by the Fund, struggled relative to the NSCI (XIC)'s larger constituents.

Turning to stocks, performance was assisted by FirstGroup: the announcement of an experienced new chairman promises a fresh look at the company's structure and strategy. Mitchells & Butlers, the pub operator, was buoyed by further M&A activity in the sector, this time in the form of an overseas bid for Greene King. Also noteworthy was Ultra Electronics, whose interim results confirmed the improvement in trading conditions.

Among the losers, two of the most significant were the oil companies EnQuest and Nostrum Oil & Gas: sentiment towards these was affected by the weakness of the oil price in the month. Meanwhile, the price of Huntsworth, the PR business, fell despite decent interim results at the end of the previous month.

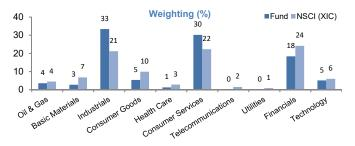
Sam Ford has joined the investment team. He previously managed UK equity portfolios for M&G, prior to which he was an investment manager with Alliance Trust.

#### **Top 10 equity investments**

Name	Activity	%
FirstGroup	Bus & rail operator	4.5
Urban&Civic	Property - investment & development	3.5
Ultra Electronics Holdings	Specialist electronic & software technologies	3.4
Future	Special interest consumer publisher	3.3
Mitchells & Butlers	Operator of restaurants, pubs & bars	3.3
<b>Brewin Dolphin Holdings</b>	Private client fund manager	2.9
Ei Group	Leased & managed pub operator	2.8
Grainger	Property - residential rentals	2.8
Vitec Group	Photographic & broadcast accessories	2.6
SDL	Software - translation & content management	2.3

## Aberforth Smaller Companies Trust plc Monthly Factsheet August 2019

## **Sector exposure**



# Gearing

The Fund has a bank debt facility of £125m available for use as gearing by the Manager at any time. The net gearing/(liquidity) figure shown in the Key Fund information section indicates the percentage by which the total value of investments exceeds the total net assets.

## **Continuation vote & share buy-backs**

The continuation of the Fund is voted on by shareholders at every 3<sup>rd</sup> AGM. The next vote will occur at the AGM in March 2020.

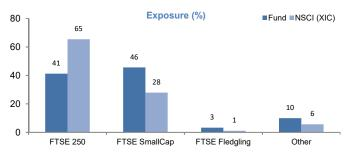
The Fund operates a share buy-back policy. A list of the buy-back transactions during the last 5 years is available at www.aberforth.co.uk.

#### **Data sources & calculations**

All data supplied by Aberforth, except NSCI (XIC) data (from Numis/Paul Marsh and Elroy Dimson – London Business School) and FTSE data (from FTSE International Limited)

Performance returns are total returns after all expenses and assume reinvestment of dividends. Yield is based on the Fund's trailing 12 months' dividends (excluding Specials). Active share is a measure of how the Fund's portfolio differs from the NSCI (XIC). Small companies are represented by the NSCI (XIC). Large companies are represented by the FTAS.

## Size exposure



# **Security codes & other information**

Ordinary shares of 1p	Other information
SEDOL: 0006655	Launched: 10 Dec 90
ISIN: GB0000066554	Next year-end: 31 Dec 19
TIDM: ASL	LEI: 213800GZ9WC73A92Q326

#### Subscribe & contact

If you wish to subscribe to this Factsheet, or have any queries regarding its content, please contact Aberforth's Investor Support team:

(T) 0131 220 0733 <u>(E) investors@aberforth.co.uk</u>

# **Risk warnings**

Capital may be at risk as the value of investments may go down as well as up and is not guaranteed; therefore investors may not get back the amount originally invested. Past performance is not a guide to future performance, nor a reliable indicator of future results or performance.

Investments in shares of smaller companies are generally considered to carry a higher degree of risk as the market for their shares may be less liquid than that for shares of larger companies, making shares of smaller companies more difficult to buy and sell.

The performance of shares of smaller companies may be more volatile than the shares of larger companies over short time periods; therefore investors should regard such investments as long term.

There can be no guarantee that the investment objective of the Fund will be achieved or provide the returns sought by the Fund.

An investment in the Fund is only suitable for investors who are capable of evaluating the merits and risks of such an investment and who have sufficient resources to be able to bear any losses which may arise from such an investment (which may be equal to the whole amount invested). Such an investment should be regarded as long term in nature and complementary to existing investments in a range of other financial assets and should not form a major part of an investment portfolio.

An investment trust is a public limited company, the shares of which are traded on the main market of the London Stock Exchange. Accordingly, the ability of shareholders to sell their shares will be dependent on the market price of the shares. The shares may trade at a discount or premium to their net asset value.

Investment trusts may borrow money in order to make further investments. This is known as gearing. The effect of gearing can enhance returns to shareholders in rising markets but will have the opposite effect on returns in falling markets.

Aberforth Partners LLP does not provide retail investors with investment advice.

This document has been issued for information purposes only. It does not contain any investment recommendations or an invitation to invest in the Fund. Investors should seek advice from an authorised financial adviser prior to making investment decisions.

FTSE® is a trade mark of the London Stock Exchange Group companies and is used by FTSE International Limited under licence. All rights in the FTSE indices and/or FTSE ratings vest in FTSE and/or its licensors. Neither FTSE nor its licensors accept any liability for any errors or omissions in the FTSE indices and/or FTSE ratings or underlying data and no party may rely on any FTSE indices, ratings and/or underlying data contained in this communication. No further distribution of FTSE data is permitted without FTSE's express written consent. FTSE does not promote, sponsor or endorse the content of this communication.