

# Aberforth UK Small Companies Fund Monthly Factsheet

### 31 October 2018

#### Fund structure

The Fund is an authorised unit trust scheme under the Financial Services & Markets Act 2000 and also a UCITS scheme as defined by the Collective Investment Schemes Sourcebook. The Fund is open-ended and issues Accumulation (Acc) and Income (Inc) units

#### Manager: Aberforth Partners

The Fund is managed by Aberforth's investment team of seven fund managers:

Jeremy Hall	Euan Macdonald
Keith Muir	Richard Newbery
Peter Shaw	Christopher Watt
Alistair Whyte	

Further information on the investment team is available at <a href="https://www.aberforth.co.uk">www.aberforth.co.uk</a>.

#### Benchmark: NSCI (XIC)

The Fund's benchmark and primary investment universe is the Numis Smaller Companies Index (excluding Investment Companies). This index is rebalanced every January and its profile at the date of this Factsheet was:

Number of companies	337
Total market value	£144bn
Largest constituent	£1.9bn
Largest constituent if index	£1.4bn

## Key Fund information

Total investments	£158m
Number of investments	82
Active share	76.2%
Total net assets	£162m
Issue price (Acc)	£244.62
Cancellation price (Acc)	£239.24
Issue price (Inc)	£184.12
Cancellation price (Inc)	£180.07
Launch date	20 Mar 91
Next year-end	31 Dec 18

#### Fees & charges

Ongoing charges (at 30 Jun 18 & includes Manageme	0.80% ent fee)
Management fee	0.75%
Performance fee	None
Initial/exit charges	0%
Dealing spread	2.22%

#### Yield & distributions (Inc units)

Yield	3.0%
Interim distribution (paid 31 Aug 18)	318.8306p
Final distribution (paid 28 Feb 18)	232.1606р

## **Objective**

The Fund's objective is to achieve a total return greater than that of the NSCI (XIC) over the long term by investing in a diversified portfolio of small UK quoted companies.

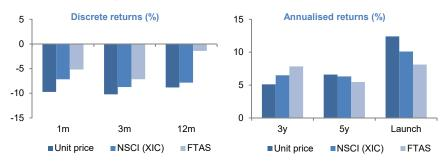
## **Investment style: Value**

Aberforth are value investors who buy shares in companies that they calculate to be selling below their intrinsic value. This is determined through detailed financial and industrial analysis, combined with a valuation approach that focuses on both stockmarket and corporate worth.

## Investment performance (annualised total returns)

Growth (%)	1m	3m	12m	Зу	5y	Launch
Unit price	-9.7	-10.2	-8.8	5.1	6.6	12.4
NSCI (XIC)	-7.2	-8.8	-7.9	6.5	6.3	10.1
FTAS	-5.2	-7.2	-1.4	7.8	5.5	8.1

Notes: 1m & 3m returns not annualised; Launch date = 20 Mar 91; Unit price = Cancellation price of the Fund's Accumulation units; FTAS = FTSE All-Share Index.



## **Investment commentary**

Global equity markets sold off sharply, responding to the prospect of rising interest rates, suggestions of lower growth, trade wars and political drama. The month's bout of heightened risk aversion saw the FTSE All-Share drop by 5.2% and small companies underperform large. The NSCI (XIC) declined by 7.2% and the Fund by 9.7%. Against a backdrop of prolonged Brexit uncertainty, the rotation towards value seen elsewhere has so far been less apparent within the UK.

Small companies experienced a pick-up in profit warnings. Within the portfolio, Keller, Flybe and RPS warned, though for quite different reasons. Global ground engineering business Keller described deteriorating market conditions in its Asia Pacific division. Flybe announced weaker bookings and higher fuel costs. RPS, an international consultancy firm, was affected by higher costs and investment spend.

The two notable winners were domestic companies: consumer lender Non-Standard Finance and home furnishings retailer Dunelm. Indeed, domestically facing sectors outperformed in the recent market sell off. This is a reminder that the relatively expensive overseas-facing companies are not free from macro-economic risks and perhaps suggests that Brexit uncertainty is priced into the domestics.

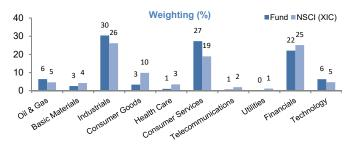
Jeremy Hall has joined the investment team. Fund management roles with Abbey National and SVM Asset Management were followed by ten years with Cartesian Capital Partners, where he was a partner and managed UK equity portfolios.

## **Top 10 equity investments**

Name	Activity	%
Urban&Civic	Property - investment & development	3.2
Future	Special interest consumer publisher	
Brewin Dolphin Holdings	Private client fund manager	2.8
FirstGroup	Bus & rail operator	2.7
Vitec Group	Photographic & broadcast accessories	2.5
EnQuest	Oil & gas exploration and production	2.4
Mitchells & Butlers	Operator of restaurants, pubs & bars	2.4
Grainger	Property - residential rentals	2.3
Spirent Communications	Telecoms test equipment	2.3
Dunelm Group	Homewares retailer	2.3

## Aberforth UK Small Companies Fund Monthly Factsheet October 2018

## **Sector exposure**



# **Dealing & pricing information**

Dealings in the Fund normally take place every business day between 9.00am and the Valuation Point that day - normally 4.30pm. Orders may be placed by calling the Fund's Dealing Line on 0345 608 0940 or contacting Aberforth using the details in the Subscribe & contact section.

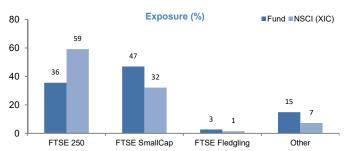
The dealing spread shown in the Fees & charges section is the difference between the Issue and Cancellation prices and reflects the underlying spread on the Fund's portfolio.

## **Data sources & calculations**

All data supplied by Aberforth, except NSCI (XIC) data (from Numis/Paul Marsh and Elroy Dimson – London Business School) and FTSE data (from FTSE International Limited).

Performance returns are total returns after all expenses and assume reinvestment of dividends. Yield is based on the Fund's trailing 12 months' dividends. Active share is a measure of how the Fund's portfolio differs from the NSCI (XIC). Small companies are represented by the NSCI (XIC). Large companies are represented by the FTAS.

## Size exposure



# Standardised past performance

Discrete total return performance over 12 month periods to 30 September:

Growth (%)	2018	2017	2016	2015	2014
Unit price	2.9	25.8	0.6	8.5	12.8
NSCI (XIC)	1.4	20.2	8.6	9.9	4.7

Notes: the table above is updated on a calendar quarter basis in accordance with the Financial Conduct Authority's regulations; Unit price = Cancellation price of the Fund's Accumulation units.

## **Security codes & other information**

Acc units	Inc units	Other information
SEDOL: 0007272	SEDOL: B2N9GS7	Launched: 20 Mar 91
ISIN: GB0000072727	ISIN: GB00B2N9GS70	Next year-end: 31 Dec 18
MEXID: HIUKSC	MEXID: HIUKSI	LEI: 213800ONHC5DGL7RPF30

#### **Subscribe & contact**

If you wish to subscribe to this Factsheet, or have any queries regarding its content, please contact Aberforth's Investor Support team:

(T) 0131 220 0733 <u>(E) investors@aberforth.co.uk</u>

# **Risk warnings**

Capital may be at risk as the value of investments may go down as well as up and is not guaranteed; therefore investors may not get back the amount originally invested. Past performance is not a guide to future performance, nor a reliable indicator of future results or performance.

Investments in shares of smaller companies are generally considered to carry a higher degree of risk as the market for their shares may be less liquid than that for shares of larger companies, making shares of smaller companies more difficult to buy and sell.

The performance of shares of smaller companies may be more volatile than the shares of larger companies over short time periods; therefore investors should regard such investments as long term.

There can be no guarantee that the investment objective of the Fund will be achieved or provide the returns sought by the Fund.

An investment in the Fund is only suitable for investors who are capable of evaluating the merits and risks of such an investment and who have sufficient resources to be able to bear any losses which may arise from such an investment (which may be equal to the whole amount invested). Such an investment should be regarded as long term in nature and complementary to existing investments in a range of other financial assets and should not form a major part of an investment portfolio.

The dealing spread of the Fund, which represents the difference between the buying and selling prices, will have an impact on the realisable value of any investment made in the Fund, particularly in the short term. To mitigate the impact of capital erosion, investors should regard investments in the Fund as long term.

Neither Aberforth Partners LLP or Aberforth Unit Trust Managers Limited provide retail investors with investment advice.

This document has been issued for information purposes only. It does not contain any investment recommendations or an invitation to invest in the Fund. Investors should seek advice from an authorised financial adviser prior to making investment decisions.

Aberforth Partners LLP and Aberforth Unit Trust Managers Limited are authorised & regulated by the Financial Conduct Authority in the UK.

FTSE® is a trade mark of the London Stock Exchange Group companies and is used by FTSE International Limited under licence. All rights in the FTSE indices and/or FTSE ratings vest in FTSE and/or its licensors. Neither FTSE nor its licensors accept any liability for any errors or omissions in the FTSE indices and/or FTSE ratings or underlying data and no party may rely on any FTSE indices, ratings and/or underlying data contained in this communication. No further distribution of FTSE data is permitted without FTSE's express written consent. FTSE does not promote, sponsor or endorse the content of this communication.