

Aberforth UK Small Companies Fund Monthly Factsheet

30 November 2017

Fund structure

The Fund is an authorised unit trust scheme under the Financial Services & Markets Act 2000 and also a UCITS scheme as defined by the Collective Investment Schemes Sourcebook. The Fund is open-ended and issues Accumulation (Acc) and Income (Inc) units.

Manager: Aberforth Partners

The Fund is managed by Aberforth's investment team of six fund managers:

	Euan Macdonald	Keith Muir
	Richard Newbery	Peter Shaw
	Christopher Watt	Alistair Whyte
F	urther information on t	he investment tea

Benchmark: NSCI (XIC)

is available at www.aberforth.co.uk.

The Fund's benchmark and primary investment universe is the Numis Smaller Companies Index (excluding Investment Companies). This index is rebalanced every January and its profile at the date of this Factsheet was:

Number of companies	331
Total market value	£173bn
Largest constituent	£2.6bn
Largest constituent	£1.5bn
(if rebalanced at Factsheet date)	

Key Fund information

Total investments	£247m
Number of investments	84
Active share	76.0%
Total net assets	£245m
Issue price (Acc)	£261.39
Cancellation price (Acc)	£258.90
Issue price (Inc)	£202.04
Cancellation price (Inc)	£200.11
Launch date	20 Mar 91
Next year-end	31 Dec 17

Fees & charges

Ongoing charges (at 30 Jun 17 & includes Managen	0.78% nent fee)
Management fee	0.75%
Performance fee	None
Initial/exit charges	0%
Dealing spread	0.96%

Yield & distributions (Inc units)

Yield	2.4%
Interim distribution	303.3928p
(paid 31 Aug 17)	
Final distribution	184.6361p
(paid 28 Feb 17)	

Objective

The Fund's objective is to achieve a total return greater than that of the NSCI (XIC) over the long term by investing in a diversified portfolio of small UK quoted companies.

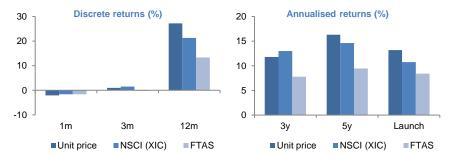
Investment style: Value

Aberforth are value investors who buy shares in companies that they calculate to be selling below their intrinsic value. This is determined through detailed financial and industrial analysis, combined with a valuation approach that focuses on both stockmarket and corporate worth.

Investment performance (annualised total returns)

Growth (%)	1m	3m	12m	Зу	5у	Launch
Unit price	-2.1	1.0	27.2	11.8	16.3	13.2
NSCI (XIC)	-1.6	1.5	21.3	13.0	14.6	10.7
FTAS	-1.6	-0.2	13.4	7.8	9.5	8.4

Notes: 1m & 3m returns not annualised; Launch date = 20 Mar 91; Unit price = Cancellation price of the Fund's Accumulation units; FTAS = FTSE All-Share Index.



Investment commentary

The Fund's return in November was -2.1%, which was slightly weaker than the 1.6% declines of both the NSCI (XIC) and the FTSE All-Share. The Budget confirmed a lower growth outlook for the UK and, as widely anticipated, the Bank of England increased base rates by 0.25%, the first rise since May 2007. Style influences were balanced. The more important influence on performance was the fortunes of individual stocks: profit warnings, whose frequency increased through the third quarter, remained a feature and were treated with the customarily steep share price falls.

The biggest detractor from relative performance was a company that issued a disappointing trading update towards the end of October: Nostrum Oil & Gas warned of delays to a major gas-handling infrastructure project. In contrast, Vitec (photographic and broadcast accessories) succumbed to profit taking ahead of an in-line trading update. Other significant impacts on performance came from Trinity Mirror (newspaper publisher), Eurocell (UPVC building products), and SDL (translation software and services), but none of these companies issued news during the month.

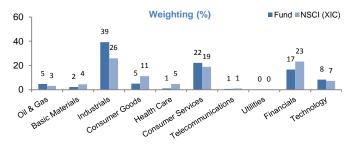
Profit warnings from non holdings boosted relative performance, in particular Ultra Electronics and Dignity, two of the NSCI (XIC)'s larger companies and long term favourites of growth investors. Ultra Electronics (aerospace and defence electronics) pointed to pressure from tightening UK defence budgets, while Dignity (funeral services) cautioned on increased competition. Not all trading updates in November were negative, with the Fund benefiting from positive statements from Computacenter (IT services) and TT Electronics (sensors and other components). Computacenter also provided details of a return of capital in January by means of a tender offer.

Top 10 equity investments

Name	Activity	%
Vesuvius	Metal flow engineering	3.5
Bovis Homes Group	Housebuilding	3.0
FirstGroup	Bus & rail operator	2.7
Brewin Dolphin Holdings	Private client fund manager	2.6
Coats Group	Manufacture of threads	2.5
Vitec Group	Photographic & broadcast accessories	2.4
TT Electronics	Sensors & other electronic components	2.4
Computacenter	IT services	2.3
Keller Group	Ground engineering services	2.2
Huntsworth	Public relations	2.2

Aberforth UK Small Companies Fund Monthly Factsheet November 2017

Sector exposure



Dealing & pricing information

Dealings in the Fund normally take place every business day between 9.00am and the Valuation Point that day - normally 4.30pm. Orders may be placed by calling the Fund's Dealing Line on 0345 608 0940 or contacting Aberforth using the details in the Subscribe & contact section

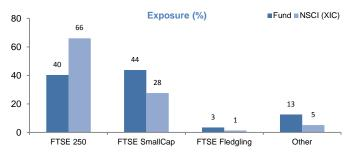
The dealing spread shown in the Fees & charges section is the difference between the Issue and Cancellation prices and reflects the underlying spread on the Fund's portfolio.

Data sources & calculations

All data supplied by Aberforth, except NSCI (XIC) data (from Numis/Paul Marsh and Elroy Dimson – London Business School) and FTSE data (from FTSE International Limited).

Performance returns are total returns after all expenses and assume reinvestment of dividends. Yield is based on the Fund's trailing 12 months' dividends. Active share is a measure of how the Fund's portfolio differs from the NSCI (XIC). Small companies are represented by the NSCI (XIC). Large companies are represented by the FTAS.

Size exposure



Standardised past performance

Discrete total return performance over 12 month periods to 30 September:

Growth (%)	2017	2016	2015	2014	2013
Unit price	25.8	0.6	8.5	12.8	37.8
NSCI (XIC)	20.2	8.6	9.9	4 7	34.3

Notes: the table above is updated on a calendar quarter basis in accordance with the Financial Conduct Authority's regulations; Unit price = Cancellation price of the Fund's Accumulation units.

Security codes & other information

Acc units	Inc units	Other information
SEDOL: 0007272	SEDOL: B2N9GS7	Launched: 20 Mar 91
ISIN: GB0000072727	ISIN: GB00B2N9GS70	Next year-end: 31 Dec 17
MEXID: HIUKSC	MEXID: HIUKSI	LEI: 213800ONHC5DGL7RPF30

Subscribe & contact

If you wish to subscribe to this Factsheet, or have any queries regarding its content, please contact Aberforth's Investor Support team:

(T) 0	131 220 0733	(E) investors@aberforth.co.uk
(F) 0°	131 220 0735	

Risk warnings

Capital may be at risk as the value of investments may go down as well as up and is not guaranteed; therefore investors may not get back the amount originally invested. Past performance is not a guide to future performance, or a reliable indicator of future results or performance.

Investments in shares of smaller companies are generally considered to carry a higher degree of risk as the market for their shares may be less liquid than that for shares of larger companies, making shares of smaller companies more difficult to buy and sell.

The performance of shares of smaller companies may be more volatile than the shares of larger companies over short time periods; therefore investors should regard such investments as long term.

There can be no guarantee that the investment objective of the Fund will be achieved or provide the returns sought by the Fund.

The dealing spread of the Fund, which represents the difference between the buying and selling prices, will have an impact on the realisable value of any investment made in the Fund, particularly in the short term. To mitigate the impact of capital erosion, investors should regard investments in the Fund as long term.

Neither Aberforth Partners LLP or Aberforth Unit Trust Managers Limited provide retail investors with investment advice.

This document has been issued for information purposes only. It does not contain any investment recommendations or an invitation to invest in the Fund. Investors should seek advice from an authorised financial adviser prior to making investment decisions.

Aberforth Partners LLP and Aberforth Unit Trust Managers Limited are authorised & regulated by the Financial Conduct Authority in the UK

FTSE® is a trade mark of the London Stock Exchange Group companies and is used by FTSE International Limited under licence. All rights in the FTSE indices and/or FTSE ratings vest in FTSE and/or its licensors. Neither FTSE nor its licensors accept any liability for any errors or omissions in the FTSE indices and/or FTSE ratings or underlying data and no party may rely on any FTSE indices, ratings and/or underlying data contained in this communication. No further distribution of FTSE data is permitted without FTSE's express written consent. FTSE does not promote, sponsor or endorse the content of this communication.