## Aberforth Partners LLP

Aberforth Smaller Companies Trust plc ("ASCoT")

**AGM Investor Presentation** 

March 2024



ABERFORTH PARTNERS

14 Melville Street - Edinburgh EH3 7NS Tel 0131 220 0733 enquiries@aberforth.co.uk - www.aberforth.co.uk

# 2023 financial highlights



Net Asset Value Total Return
 8.2%

DNSCI (XIC) Total Return 10.1%

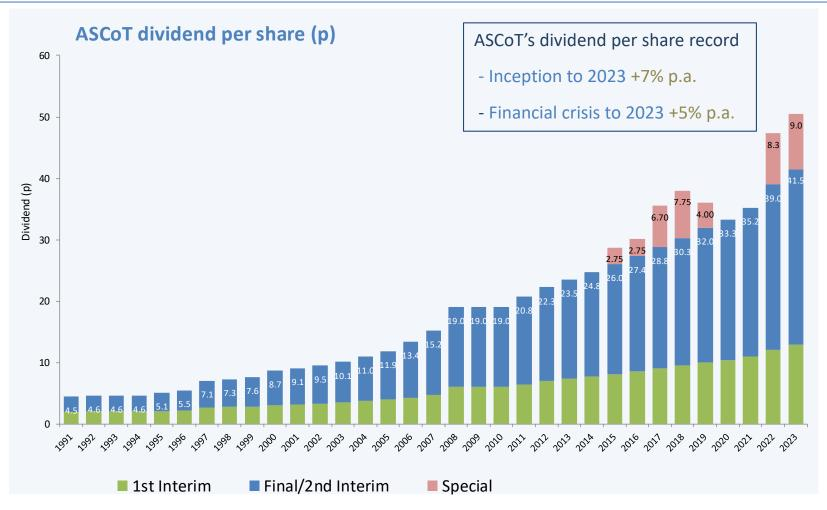
Ordinary Share Price Total Return 8.0%

- Total dividends of 50.5p
  - Ordinary dividend of 41.5p (+6.4% year-on-year)
  - Special dividend of 9.0p

## ASCoT's record of dividend growth



2



- Income resilience through a challenging period for small companies
- Highest ever revenue return per Ordinary share in the year
- Revenue reserves strengthened to 80.1p, equivalent to c.1.9 years

Aberforth Partners LLP Source: Aberforth Partners LLP. Data as at 31 December 2023.

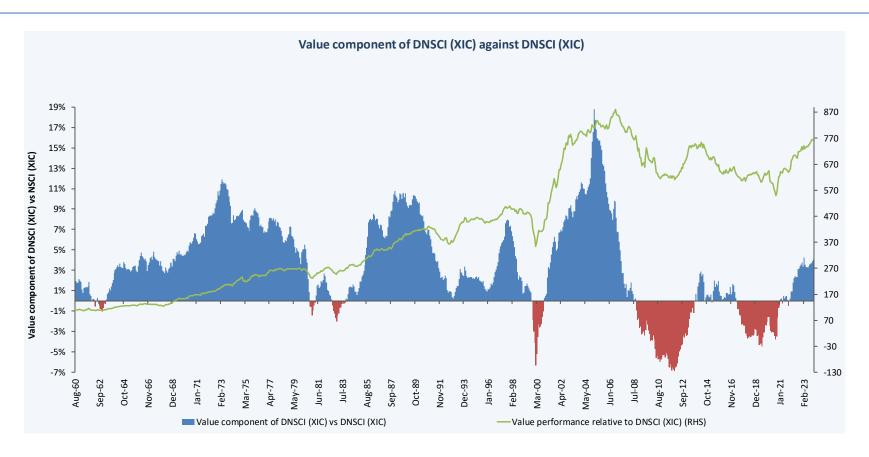
### 2023 context



- A year of recovery for global stockmarkets after a challenging 2022
  - Weaker economic activity in most developed economies
  - As expected, profits are under cyclical pressure
  - UK economy in the middle of the pack, but sentiment remains weak
  - Latterly, markets enthused by lower inflation and prospect of lower interest rates
- The portfolio participated but under-performed the benchmark
  - The market's year end bounce was led by growth and mid cap stocks
  - The portfolio is benefiting from continued M&A and a supportive value style
  - Valuations at unusually attractive levels

## Value was a relative tailwind in 2023

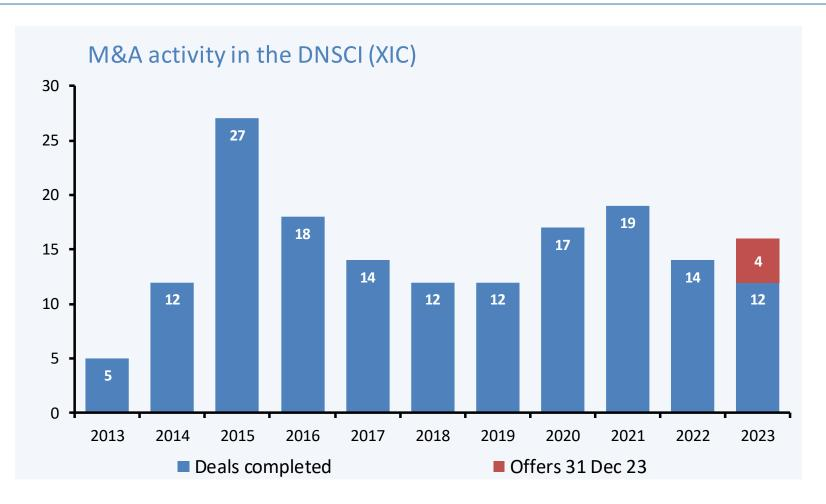




- The long term DNSCI (XIC) value premium
  - Index's inception: +3.3% p.a.
  - ASCoT's inception: +2.0% p.a.
- The Zero Interest Rate Policy "ZIRP" equilibrium since the financial crisis is being questioned
- The value premium is reasserting itself

# Another busy year for M&A

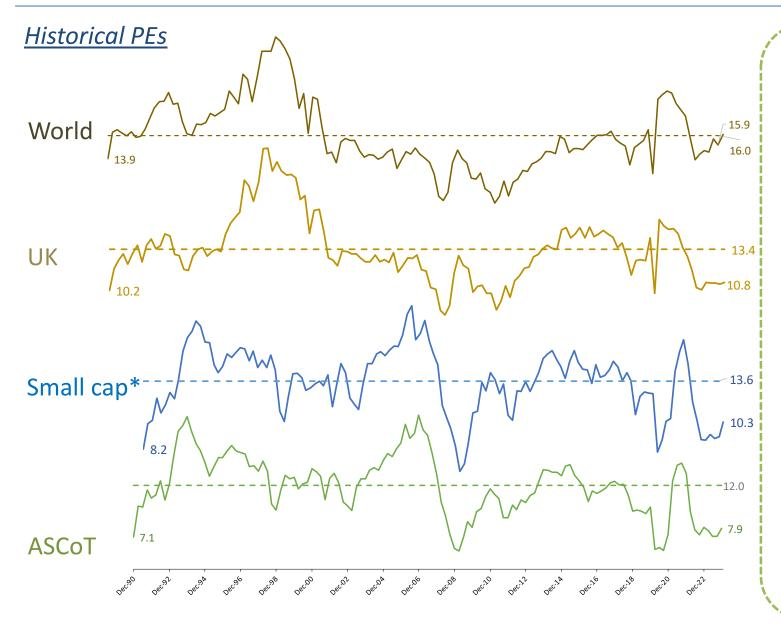




- Acquirers have been tempted by low valuations, despite higher interest rates
- 5 of the portfolio's holdings received takeover bids during the year
  - Given low stockmarket valuations, Aberforth does not support all approaches

# The opportunity – a quadruple discount





### Quadruple discount:

#### 1. The UK vs. RoW

33Y average 0.84 Today 0.68

### 2. Small caps vs. UK

33Y average 1.02 Today 0.96

### 3. Value vs. Small caps

33Y average 0.88 Today 0.77

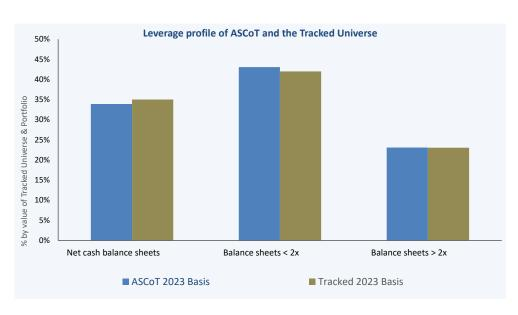
#### 4. Trust discount

10.3% discount to NAV

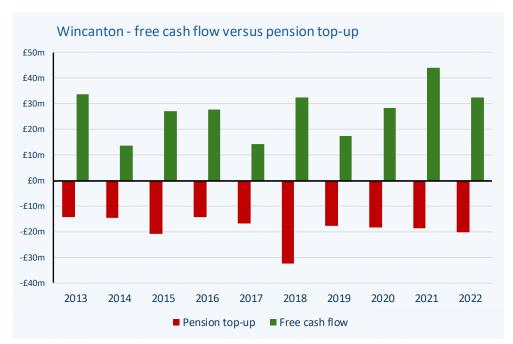
\*London Business School series till 2013, then Tracked Universe

## Balance sheet and free cash flow resilience





- Strong balance sheets among small companies
- Higher leverage among pub companies, lenders and real estate



- Higher bond yields are allowing companies to de-risk their pension schemes
- The boost to free cash flow can be substantial
- Wincanton is a useful example
  - £271m cumulative 10Y free cash flow
  - £187m cumulative 10Y pension top-ups
  - £370m pre bid market cap

### Outlook



- Portfolio well positioned
  - Balance sheets are unusually strong and valuations are attractive
  - The stockmarket has begun to look through reports of weak trading
  - Plentiful opportunities for the value investor, particularly in the UK
- ASCoT advantages of its closed end structure and ability to gear
  - Tactical gearing remains in place
  - The Board retains its ambition of real dividend growth
- Overall a differentiated proposition
  - Our outlook is for positive absolute returns over the next 3 years

Aberforth Partners LLP
Source: Aberforth Partners LLP

# Top 20 holdings



9

Rank	Company	Activity	Total portfolio (%)
1	Wilmington	Business publishing & training	2.8
2	Wincanton	Logistics	2.7
3	Morgan Advanced Materials	Manufacture of carbon & ceramic materials	2.6
4	FirstGroup	Bus & rail operator	2.5
5	Vesuvius	Metal flow engineering	2.5
6	Redde Northgate	Van rental	2.4
7	Just Group	Individually underwritten annuities	2.2
8	TI Fluid Systems	Automotive parts manufacturer	2.2
9	International Personal Finance	Home credit provider	2.2
10	Centamin	Gold miner	2.1
11	Videndum	Photographic & broadcast accessories	2.1
12	Mitchells & Butlers	Operator of restaurants, pubs & bars	2.1
13	Senior	Aerospace & automotive engineering	1.9
14	Card Factory	Retailing - greetings cards	1.9
15	Robert Walters	Recruitment	1.9
16	C&C Group	Brewer and drinks distributor	1.8
17	Conduit Holdings	Bermuda based (re)insurer	1.8
18	SIG	Specialist building products distributor	1.8
19	Avon Protection	Military protection products	1.7
20	Close Brothers Group	Bank, stockbroker & private client fund manager	1.7
Top 20			42.9
21 - 30			15.7
31 - 78			41.4
Actively managed portfolio with an active share of 75%			100.0

Aberforth Partners LLP. Data as at 31 December 2023.



# Appendix

### **Aberforth Partners**



11

- A consistent investment approach deployed by a well resourced team
  - Small UK quoted companies with a value investment philosophy
  - Fundamental analysis backed up by stewardship and engagement
- Prioritising our existing clients
  - Ceiling on the business: 1.5% of the DNSCI (XIC)'s market cap

Aberforth Smaller Companies Trust (ASCoT)

£1,370m

Aberforth Split Level Income Trust (ASLIT)

£215m

Bias towards closed end funds

Aberforth UK Small Companies Fund (AFUND)

£138m

Charity

£279m

A differentiated and relevant investment strategy

Aberforth Partners LLP. Data as at 31 December 2023.

# ASCoT is differentiated by its value style



- The pricing basis of financial markets has changed as interest rates rise
  - But style positioning among peers has changed little



# Stewardship and ESG



- Integrated in the investment process, supported by a bespoke database module
- Our framework analyses company specific risks and opportunities against a sector determined risk score

Environmental: Climate change, pressure on natural resources, pollution and waste

Social: Employee culture, health and safety, stakeholders, product liability and

consumer protection

Governance: Board composition and succession, effectiveness, remuneration and

alignment, capital allocation, ethics

- Stewardship through effective and meaningful engagement
- Value remains at the core of our process
  - No exclusions unless directed by the client
  - We see improved ESG performance as a means of <u>value creation</u>
    - Sustainability of profits and a catalyst for re-rating
- Aberforth is a signatory of the FRC Stewardship Code 2020 and the PRI

Aberforth Partners LLP Source: Aberforth Partners LLP 13

# Glossary – Aberforth Funds



- Aberforth's investment philosophy and putting it into practice is explained further at www.aberforth.co.uk/about-Aberforth/
- Aberforth Standard Value refers to The Aberforth Smaller Companies Trust plc, Aberforth's longest standing client.
- Accumulation Units: units not receiving a cash payment representing income; rather, income will be included in the value of the units.
- Active Share is calculated by summing the absolute differences between a portfolio's weight in a stock and an index's weight in a stock for all the stocks in the portfolio or index. The total is then divided by two to give a ratio between 0% and 100%.
- AGM: An annual general meeting (AGM) is a mandatory annual assembly of a company's executives, directors, and interested shareholders
- AUM: Assets Under Management.
- CAGR: Compound Annual Growth Rate is the annualised rate of growth over the specified time period.
- Cancellation refers to the cancellation of units by the Trustee.
- **Discount** is the amount by which the stockmarket price is lower than the Net Asset Value, or NAV, per Ordinary Share. The discount is normally expressed as a percentage of the NAV per Ordinary Share. The opposite of a discount is a premium.
- DPS: Dividend Per Share.
- **ESG:** Environmental, Social and Governance.
- **EV/EBITA:** Enterprise Value divided by Earnings Before Interest, Tax and Amortisation.
- **EV/EBITDA:** Enterprise Value divided by Earnings Before Interest, Tax, Depreciation and Amortisation.
- Funds: ASCoT The Aberforth Smaller Companies Trust plc; ASLIT Aberforth Split Level Income Trust plc; AFUND Aberforth UK Small Companies Fund.
- Gearing is the use of debt to increase capital.
- **Issue** refers to the issue of units by the Trustee.
- **Hurdle rate** is the rate of capital growth per annum to return a stated amount per share at the planned winding-up date.
- **Income Units** entitle the holder to a cash distribution representing the net income attributable to that unit at each income allocation date.
- IPO: Initial Public Offering.
- Leverage is a measurement of the use of debt.
- M&A: Mergers and Acquisitions.
- Net Asset Value (ZDP Share) is the value of the entitlement to the ZDP Shareholders.
- **Net Asset Value**: Net Asset Value (NAV) per share is the net value of an investment fund's assets less its liabilities, divided by the number of shares outstanding.

Aberforth Partners LLP Source: Aberforth Partners LLP

# Glossary – Aberforth Funds



- **NSCI (XIC):** The Numis Smaller Companies Index (excluding Investment Companies).
- **PE:** The price-earnings ratio (P/E ratio).
- Redemption Yield (Ordinary Share) is the annualised rate at which projected future income and capital cash flows (based on assumed future capital/dividend growth rates) is discounted to produce an amount equal to the share price at the date of calculation.
- Redemption Yield (ZDP Share) is the annualised rate at which the total discounted value of the planned future payment of capital equates to its share price at the date of calculation.
- Retained Revenue: the accumulated income that has not been distributed.
- RoE: Return on equity (ROE) is the measure of a company's net income divided by its shareholders' equity
- RoW: Rest of the world
- Rump is the Tracked Universe, adjusted to exclude the growth stocks.
- Share buy backs: A share buyback, also known as a share repurchase, is when a company buys its own outstanding shares to reduce the number of shares available on the open market.
- **Terminal NAV (Ordinary Share)** is the projected NAV per Ordinary Share at the planned winding-up date at a stated rate of capital growth in the company's investment portfolio after taking into account the final capital entitlement of the ZDP Shares, future estimated costs charged to capital and estimated winding-up costs.
- Tracked Universe refers to those constituents of the NSCI (XIC) that Aberforth follows closely and whose financial characteristics are aggregated on internal systems.
- Total return: capital appreciation plus reinvested dividends.
- Turnover is calculated by summing the lesser of purchases and sales and dividing by the average portfolio value.
- Unit: an equal portion representing part ownership of a unit trust fund.
- Value style: the strategy by which all Aberforth's portfolios are invested.
- Value Premium: the relative out/(under) performance of the value investment style.
- **ZDP:** Zero Dividend Preference shares are a share class that receive no dividends. Instead, holders receive a fixed capital payment on the redemption date.

**ZIRP**: A zero interest rate policy (ZIRP) is when a central bank sets its target short-term interest rate at or close to 0%

Aberforth Partners LLP Source: Aberforth Partners LLP 15



# Important information

# Important information



- Throughout this presentation references to: SMALL COMPANIES mean constituents of the Deutsche Numis Smaller Companies Index (Excluding Investment Companies) which are referred to as "DNSCI (XIC)"; LARGE COMPANIES mean constituents of the FTSE All-Share Index which are referred to as "FTAS"; total return means with dividends reinvested (prior to 2.7.97 with gross dividends reinvested thereafter with net dividends reinvested); and Aberforth clients' portfolio characteristics use one of Aberforth's "Standard Value" clients as representative unless otherwise stated.
- Sources of data used in the presentation are detailed on the relevant pages. Source references to London Business School refer to Numis/Paul Marsh and Elroy Dimson – London Business School.
- Source references to FTSE refer to FTSE International Limited ("FTSE") © FTSE 2024. FTSE® is a trademark of the London Stock Exchange Group companies and is used by FTSE International Limited under licence. All rights in the FTSE indices and/or FTSE ratings vest in FTSE and/or its licensors. Neither FTSE nor its licensors accept any liability for any errors or omissions in the FTSE indices and/or FTSE ratings or underlying data and no party may rely on any FTSE indices, ratings and/or underlying data contained in this communication. No further distribution of FTSE data is permitted without FTSE's express written consent. FTSE does not promote, sponsor or endorse the content of this communication.
- The information contained in this presentation is for background purposes and is subject to updating, revision and amendment. This presentation does not contain, and does not purport to contain, a full description of the Fund(s) or all the information investors should consider before investing in the Fund(s). All expressions of opinion are subject to change without notice and do not constitute advice and should not be relied upon as a promise or representation as to the future. This presentation may contain forward-looking statements which are based on current expectations and assumptions and involve known and unknown risks and uncertainties that could cause actual results, performance or events to differ materially from those expressed or implied in such statements. Such forward-looking statements are not a reliable indicator of future performance. This presentation is not intended as an offer, invitation or solicitation for the purchase or sale of any investment, nor is its issuance intended to give rise to any other legal relations whatsoever and this presentation must not be relied upon for the purposes of any investment decision. While this presentation has been prepared in good faith, no representation or warranty of any sort, express or implied, is made in respect of this presentation and no liability whatsoever is accepted by Aberforth Partners LLP or any other person in relation thereto.

Aberforth Partners LLP January 2024 17

## Important information



- The information contained in this presentation does not constitute an offer of, or an invitation to apply for, securities in any jurisdiction where such an offer or invitation is unlawful or in which the person making such offer is not qualified to do so or to whom it is unlawful to make such an offer or solicitation. Specifically, any Fund described will not be registered under the U.S. Securities Act of 1933, as amended, and may not be directly or indirectly sold or offered in the U.S.A. or any of its territories or possessions or areas subject to its jurisdiction or to or for the benefit of a U.S. person.
- Persons resident in countries other than the UK should consult with their professional advisers as to whether they require any governmental or other consents in order to enable them to invest in any product described in these pages.
- Aberforth Partners LLP is a limited liability partnership registered in England and Wales (registered number OC313353)
  and its registered office address is Level 4, Dashwood House, 69 Old Broad Street, London EC2M 1QS. It has its principal
  place of business at 14 Melville Street, Edinburgh EH3 7NS.
- Aberforth Partners LLP is authorised and regulated by the Financial Conduct Authority.

# Risk warnings



- Capital may be at risk as the value of investments may go down as well as up and is not guaranteed; therefore investors
  may not get back the amount originally invested.
- Past performance is not a guide to future performance, nor a reliable indicator of future results or performance.
- Investments in shares of smaller companies are generally considered to carry a higher degree of risk as the market for their shares is often less liquid than that for shares of larger companies, making shares of smaller companies more difficult to buy and sell. Smaller companies can also be expected, in comparison to larger companies, to have less mature businesses, a more restricted depth of management and a higher risk profile.
- The performance of shares of smaller companies may be more volatile than the shares of larger companies over short time periods; therefore investors should regard such investments as long term.
- Unless the performance of an investment meets or exceeds the rate of inflation, the real value of that investment will reduce.
- Changes in economic or political conditions or other factors can substantially and potentially adversely affect the value of investments and, accordingly, the performance and prospects of the funds managed by Aberforth Partners LLP.
- The market price of securities issued by the Fund may fluctuate significantly and investors may not be able to sell their securities at or above the price at which they acquired them. Securities markets have in the past experienced extreme volatility that has often been unrelated to the operating performance of particular companies. Any broad market fluctuations may adversely affect the market price of the securities issued by the Fund.
- There can be no guarantee that the investment objective of the Fund will be achieved or provide the returns sought by the Fund.
- An investment trust is a public limited company, the shares of which are traded on the main market of the London Stock Exchange. Investment trusts are not authorised and regulated by the Financial Conduct Authority.
- An investment trust is a closed-ended company and its shareholders will have no right to have their shares redeemed or repurchased by the company at any time. Accordingly, the ability of shareholders to realise any value in respect of their shares will be dependent on the existence of a liquid market in the shares and the market price of the shares. The shares may trade at a discount to their net asset value.

# Risk warnings



- An investment trust may only pay dividends to the extent that it has distributable profits available for that purpose. A reduction in the income from an investment trust's portfolio could adversely affect the yield, if any, on its shares.
- Investment trusts may borrow money in order to make further investments. This is known as "gearing". The effect of gearing can enhance returns to shareholders in rising markets but will have the opposite effect on returns in falling markets.
- Tax legislation and the levels of relief from taxation can change at any time. Any change in the tax status of the Fund or in tax legislation could affect the value of the investments held by the Fund or affect its ability to provide returns to its investors. The tax treatment of an investment, and any dividends received, will depend on the individual circumstances of the investor and may be subject to change in the future. If investors are in any doubt as to their tax position, they should consult their professional adviser.
- An investment in the Fund is only suitable for investors who are capable of evaluating the merits and risks of such an investment and who have sufficient resources to be able to bear any losses which may arise from such an investment (which may be equal to the whole amount invested). Such an investment should be regarded as long term in nature and complementary to existing investments in a range of other financial assets and should not form a major part of an investment portfolio.