

# Aberforth UK Small Companies Fund Monthly Factsheet

#### 31 March 2023

#### Fund structure

The Fund is an authorised unit trust scheme under the Financial Services & Markets Act 2000 and also a UCITS scheme as defined by the Collective Investment Schemes Sourcebook. The Fund is open-ended and issues Accumulation (Acc) and Income (Inc) units.

## Manager: Aberforth Partners

The Fund is managed by Aberforth's investment team of six fund managers:

Sam Ford	Jeremy Hall
Euan Macdonald	Rob Scott Moncrieff
Peter Shaw	Christopher Watt

Further information on the investment team is available at <a href="https://www.aberforth.co.uk">www.aberforth.co.uk</a>.

#### Benchmark: NSCI (XIC)

The Fund's primary investment universe is the Numis Smaller Companies Index (excluding Investment Companies). It is used as a target and comparator benchmark. The FTSE All-Share Index is used as a comparator benchmark when reporting on the Fund's performance. The NSCI (XIC) index is rebalanced every January and its profile at the date of this Factsheet was:

Number of companies	344
Total market value	£138bn
Largest constituent	£2.2bn
Largest constituent if index	£1.7bn
rebalanced at Factsheet date	

# Key Fund information

£143m
80
74.8%
£146m
£284.22
£279.12
£191.32
£187.89
20 Mar 91
31 Dec 23

#### Fees & charges

Ongoing charges (at 31 Dec 22 & includes Manageme	0.83% ent fee)
Management fee	0.75%
Performance fee	None
Initial/exit charges	0%
Dealing spread	1.81%

#### Yield & distributions (Inc units)

Yield	3.7%
Interim distribution (paid 31 Aug 22)	362.3341p
Final distribution	337.1592p

# **Objective**

The Fund's objective is to achieve a total return greater than that of the NSCI (XIC) over the long term by investing in a diversified portfolio of small UK quoted companies.

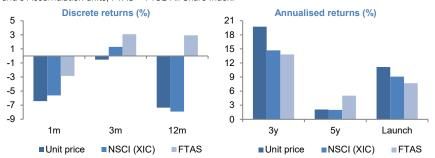
# **Investment style: Value**

Aberforth are value investors who buy shares in companies that they calculate to be selling below their intrinsic value. This is determined through detailed financial and industrial analysis, combined with a valuation approach that focuses on both stockmarket and corporate worth.

# **Investment performance (annualised total returns)**

Growth (%)	1m	3m	12m	Зу	5у	Launch
Unit price	-6.4	-0.5	-7.4	19.7	2.1	11.1
NSCI (XIC)	-5.6	1.3	-7.9	14.7	2.0	9.1
FTAS	-2.8	3.1	2.9	13.8	5.0	7.7

Notes: 1m & 3m returns not annualised; Launch date = 20 Mar 91; Unit price = Cancellation price of the Fund's Accumulation units; FTAS = FTSE All-Share Index.



# Monthly investment commentary: March

The spectre of banking crisis haunted markets in March. The failure of Silicon Valley Bank and the hurried sale of Credit Suisse to UBS prompted a sell-off in risk assets. The Federal Reserve reacted by reinjecting liquidity into markets and government bond yields fell across the curve. The damage to share prices was limited by anticipation that these events could herald the end of monetary tightening. Large companies proved relatively resilient, with the FTSE All-Share down by 2.8%. Small companies and the value style were more affected. The NSCI (XIC) fell by 5.6% and the Fund by 6.4%.

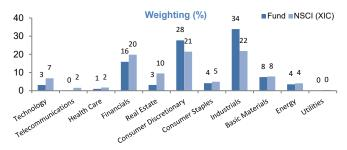
Turning to stocks, **Wincanton**, the logistics provider, announced the loss of a large and profitable contract with HMRC, which had been won on favourable terms during the pandemic. **CMC Markets**, the derivatives dealer, also warned on profits, having stated in January that results would meet expectations. Recent trading has seen lower equity volumes and a higher proportion of lower margin business. Meanwhile, there was no news on **Wilmington**, the business publishing and training company, but its share price sold off in March following a period of strong performance.

Regarding positive contributors, **Xaar**, the printing technology business, reported results that showed good progress despite the impact of lockdowns in China and a temporary closure of its manufacturing facility. **SIG**, the building products distributor, announced improved results in March and has caught the attention of the market with the appointment of an experienced new CEO.

# Top 10 equity investments

Name	Activity	%
FirstGroup	Bus & rail operator	3.5
Morgan Advanced Materials	Manufacture of carbon & ceramic materials	2.8
Wilmington	Business publishing & training	2.6
Centamin	Gold miner	2.5
Redde Northgate	Van rental	2.5
SIG	Specialist building products distributor	2.5
Just Group	Individually underwritten annuities	2.4
Vesuvius	Metal flow engineering	2.3
Senior	Aerospace & automotive engineering	2.1
Rathbones Group	Private client fund manager	2.1

# Sector exposure



# **Dealing & pricing information**

Dealings in the Fund normally take place every business day between 9.00am and the Valuation Point that day - usually 4.30pm. Orders may be placed by calling the Fund's Dealing Line on 0345 608 0940 or contacting Aberforth using the details in the Subscribe & contact section.

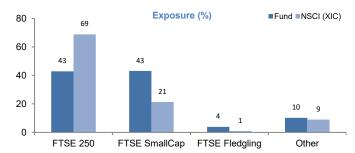
The dealing spread shown in the Fees & charges section is the difference between the Issue and Cancellation prices and reflects the underlying spread on the Fund's portfolio.

## **Data sources & calculations**

All data supplied by Aberforth, except NSCI (XIC) data (from Numis/Paul Marsh and Elroy Dimson – London Business School) and FTSE data (from FTSE International Limited).

Performance returns are total returns after all expenses and assume reinvestment of dividends. Yield is based on the Fund's trailing 12 months' dividends. Active share is a measure of how the Fund's portfolio differs from the NSCI (XIC). Small companies are represented by the NSCI (XIC). Large companies are represented by the FTAS.

# Size exposure



### Standardised past performance

Discrete total return performance over 12 month periods to 31 March:

Growth (%)	2023	2022	2021	2020	2019
Unit price	-7.4	4.9	76.7	-32.4	-4.5
NSCI (XIC)	-7.9	-1.1	65.6	-25.9	-1.2

Notes: the table above is updated on a calendar quarter basis in accordance with the Financial Conduct Authority's regulations; Unit price = Cancellation price of the Fund's Accumulation units.

# Security codes & other information

Acc units	Inc units	Other information
SEDOL: 0007272	SEDOL: B2N9GS7	Launched: 20 Mar 91
ISIN: GB0000072727	ISIN: GB00B2N9GS70	Next year-end: 31 Dec 23
MEXID: HIUKSC	MEXID: HIUKSI	LEI: 213800ONHC5DGL7RPF30

#### Subscribe & contact

If you wish to subscribe to this Factsheet, or have any queries regarding its content, please contact Aberforth's Investor Support team:

(T) 0131 220 0733 <u>(E) investors@aberforth.co.uk</u>

# **Risk warnings**

Capital may be at risk as the value of investments may go down as well as up and is not guaranteed; therefore investors may not get back the amount originally invested. Past performance is not a guide to future performance, nor a reliable indicator of future results or performance.

Investments in shares of smaller companies are generally considered to carry a higher degree of risk as the market for their shares may be less liquid than that for shares of larger companies, making shares of smaller companies more difficult to buy and sell.

The performance of shares of smaller companies may be more volatile than the shares of larger companies over short time periods; therefore investors should regard such investments as long term.

There can be no guarantee that the investment objective of the Fund will be achieved or provide the returns sought by the Fund.

An investment in the Fund is only suitable for investors who are capable of evaluating the merits and risks of such an investment and who have sufficient resources to be able to bear any losses which may arise from such an investment (which may be equal to the whole amount invested). Such an investment should be regarded as long term in nature and complementary to existing investments in a range of other financial assets and should not form a major part of an investment portfolio.

The dealing spread of the Fund, which represents the difference between the buying and selling prices, will have an impact on the realisable value of any investment made in the Fund, particularly in the short term. To mitigate the impact of capital erosion, investors should regard investments in the Fund as long term.

Neither Aberforth Partners LLP or Aberforth Unit Trust Managers Limited provide retail investors with investment advice.

This document has been issued for information purposes only. It does not contain any investment recommendations or an invitation to invest in the Fund. Investors should seek advice from an authorised financial adviser prior to making investment decisions.

Aberforth Partners LLP and Aberforth Unit Trust Managers Limited are authorised & regulated by the Financial Conduct Authority in the UK.

FTSE® is a trade mark of the London Stock Exchange Group companies and is used by FTSE International Limited under licence. All rights in the FTSE indices and/or FTSE ratings vest in FTSE and/or its licensors. Neither FTSE nor its licensors accept any liability for any errors or omissions in the FTSE indices and/or FTSE ratings or underlying data and no party may rely on any FTSE indices, ratings and/or underlying data contained in this communication. No further distribution of FTSE data is permitted without FTSE's express written consent. FTSE does not promote, sponsor or endorse the content of this communication.