

# Aberforth UK Small Companies Fund Monthly Factsheet

# 31 January 2023

#### Fund structure

The Fund is an authorised unit trust scheme under the Financial Services & Markets Act 2000 and also a UCITS scheme as defined by the Collective Investment Schemes Sourcebook. The Fund is open-ended and issues Accumulation (Acc) and Income (Inc) units.

## Manager: Aberforth Partners

The Fund is managed by Aberforth's investment team of six fund managers:

Sam Ford	Jeremy Hall
Euan Macdonald	Rob Scott Moncrieff
Peter Shaw	Christopher Watt

Further information on the investment team is available at <a href="https://www.aberforth.co.uk">www.aberforth.co.uk</a>.

#### Benchmark: NSCI (XIC)

The Fund's primary investment universe is the Numis Smaller Companies Index (excluding Investment Companies). It is used as a target and comparator benchmark. The FTSE All-Share Index is used as a comparator benchmark when reporting on the Fund's performance. The NSCI (XIC) index is rebalanced every January and its profile at the date of this Factsheet was:

Number of companies	347
Total market value	£145bn
Largest constituent	£2.0bn
Largest constituent if index rebalanced at Factsheet date	£1.7bn

## Key Fund information

£150m
80
75.9%
£151m
£300.84
£294.84
£202.51
£198.47
20 Mar 91
31 Dec 23

#### Fees & charges

Ongoing charges	0.83%	
(at 31 Dec 22 & includes Management fee)		
Management fee	0.75%	
Performance fee	None	
Initial/exit charges	0%	
Dealing spread	2.01%	

#### Yield & distributions (Inc units)

Yield	3.5%
Interim distribution (paid 31 Aug 22)	362.3341p
Final distribution (payable 28 Feb 23)	337.1592p

# **Objective**

The Fund's objective is to achieve a total return greater than that of the NSCI (XIC) over the long term by investing in a diversified portfolio of small UK quoted companies.

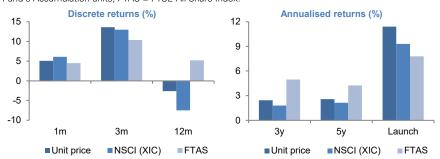
# **Investment style: Value**

Aberforth are value investors who buy shares in companies that they calculate to be selling below their intrinsic value. This is determined through detailed financial and industrial analysis, combined with a valuation approach that focuses on both stockmarket and corporate worth.

# **Investment performance (annualised total returns)**

Growth (%)	1m	3m	12m	Зу	5у	Launch
Unit price	5.1	13.6	-2.6	2.4	2.6	11.4
NSCI (XIC)	6.1	13.0	-7.5	1.8	2.1	9.3
FTAS	4.5	10.4	5.2	5.0	4.2	7.8

Notes: 1m & 3m returns not annualised; Launch date = 20 Mar 91; Unit price = Cancellation price of the Fund's Accumulation units; FTAS = FTSE All-Share Index.



# Monthly investment commentary: January

The momentum reversal in asset prices was as swift as it was sharp in January. Stocks that performed poorly in 2022 have led the way up in 2023, so far. The markets' "risk-on" shift was prompted by indications that inflation has peaked. Comments emanating from the central banks went some way to support the hope for more modest interest rate rises and a less severe economic downturn.

UK stocks performed well, though the large caps, which proved so resilient in 2022, trailed small and midcaps. The FTSE 100 rose by 4.3%, the FTSE 250 by 5.4% and the NSCI (XIC) by 6.1%. The Fund's performance was consistent with the theme of momentum reversal: having performed relatively well in 2022, its 5.1% gain in January was modestly behind that of the benchmark.

Turning to stocks, the broad momentum theme was also in evidence. Among the main detractors to the Fund's relative return were stocks that performed poorly enough in 2022 to enter the benchmark on 1 January. Following what was the index's largest ever rebalancing, non-holdings such as ASOS, Bridgepoint and Carnival bounced in January to the detriment of the Fund's relative performance. Meanwhile, among the holdings, **Wincanton** (logistics) gave underwhelming guidance for 2023 and **Energean** (oil & gas) reported weaker than expected production figures.

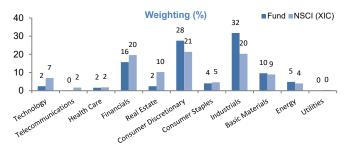
Relative winners for the Fund included holdings in **Senior** (aerospace & automotive engineering) and **Card Factory** (greetings card retail). Both issued trading updates, reporting that 2022 had ended in a positive fashion.

# Top 10 equity investments

Name	Activity	%	
FirstGroup	Bus & rail operator	3.3	
Redde Northgate	Van rental		
Morgan Advanced Materials	Manufacture of carbon & ceramic materials	2.8	
Wilmington	Business publishing & training	2.8	
Centamin	Gold miner	2.5	
Rathbones Group	Private client fund manager	2.5	
Senior	Aerospace & automotive engineering	2.3	
EnQuest	Oil & gas exploration and production	2.2	
Wincanton	Logistics	2.1	
Vesuvius	Metal flow engineering	2.1	

# Aberforth UK Small Companies Fund Monthly Factsheet January 2023

# Sector exposure



# **Dealing & pricing information**

Dealings in the Fund normally take place every business day between 9.00am and the Valuation Point that day - usually 4.30pm. Orders may be placed by calling the Fund's Dealing Line on 0345 608 0940 or contacting Aberforth using the details in the Subscribe & contact section.

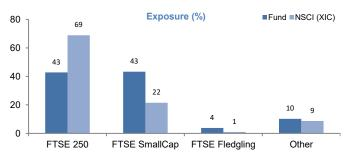
The dealing spread shown in the Fees & charges section is the difference between the Issue and Cancellation prices and reflects the underlying spread on the Fund's portfolio.

## **Data sources & calculations**

All data supplied by Aberforth, except NSCI (XIC) data (from Numis/Paul Marsh and Elroy Dimson – London Business School) and FTSE data (from FTSE International Limited).

Performance returns are total returns after all expenses and assume reinvestment of dividends. Yield is based on the Fund's trailing 12 months' dividends. Active share is a measure of how the Fund's portfolio differs from the NSCI (XIC). Small companies are represented by the NSCI (XIC). Large companies are represented by the FTAS.

### Size exposure



#### Standardised past performance

Discrete total return performance over 12 month periods to 31 December:

Growth (%)	2022	2021	2020	2019	2018
Unit price	-10.0	30.0	-15.1	27.0	-15.3
NSCI (XIC)	-17.9	21.9	-4.3	25.2	-15.3

Notes: the table above is updated on a calendar quarter basis in accordance with the Financial Conduct Authority's regulations; Unit price = Cancellation price of the Fund's Accumulation units.

# Security codes & other information

Acc units	Inc units	Other information
SEDOL: 0007272	SEDOL: B2N9GS7	Launched: 20 Mar 91
ISIN: GB0000072727	ISIN: GB00B2N9GS70	Next year-end: 31 Dec 23
MEXID: HIUKSC	MEXID: HIUKSI	LEI: 213800ONHC5DGL7RPF30

#### Subscribe & contact

If you wish to subscribe to this Factsheet, or have any queries regarding its content, please contact Aberforth's Investor Support team:

(T) 0131 220 0733 <u>(E) investors@aberforth.co.uk</u>

# **Risk warnings**

Capital may be at risk as the value of investments may go down as well as up and is not guaranteed; therefore investors may not get back the amount originally invested. Past performance is not a guide to future performance, nor a reliable indicator of future results or performance.

Investments in shares of smaller companies are generally considered to carry a higher degree of risk as the market for their shares may be less liquid than that for shares of larger companies, making shares of smaller companies more difficult to buy and sell.

The performance of shares of smaller companies may be more volatile than the shares of larger companies over short time periods; therefore investors should regard such investments as long term.

There can be no guarantee that the investment objective of the Fund will be achieved or provide the returns sought by the Fund.

An investment in the Fund is only suitable for investors who are capable of evaluating the merits and risks of such an investment and who have sufficient resources to be able to bear any losses which may arise from such an investment (which may be equal to the whole amount invested). Such an investment should be regarded as long term in nature and complementary to existing investments in a range of other financial assets and should not form a major part of an investment portfolio.

The dealing spread of the Fund, which represents the difference between the buying and selling prices, will have an impact on the realisable value of any investment made in the Fund, particularly in the short term. To mitigate the impact of capital erosion, investors should regard investments in the Fund as long term.

Neither Aberforth Partners LLP or Aberforth Unit Trust Managers Limited provide retail investors with investment advice.

This document has been issued for information purposes only. It does not contain any investment recommendations or an invitation to invest in the Fund. Investors should seek advice from an authorised financial adviser prior to making investment decisions.

Aberforth Partners LLP and Aberforth Unit Trust Managers Limited are authorised & regulated by the Financial Conduct Authority in the UK.

FTSE® is a trade mark of the London Stock Exchange Group companies and is used by FTSE International Limited under licence. All rights in the FTSE indices and/or FTSE ratings vest in FTSE and/or its licensors. Neither FTSE nor its licensors accept any liability for any errors or omissions in the FTSE indices and/or FTSE ratings or underlying data and no party may rely on any FTSE indices, ratings and/or underlying data contained in this communication. No further distribution of FTSE data is permitted without FTSE's express written consent. FTSE does not promote, sponsor or endorse the content of this communication.