

Aberforth UK Small Companies Fund Monthly Factsheet

28 February 2023

Fund structure

The Fund is an authorised unit trust scheme under the Financial Services & Markets Act 2000 and also a UCITS scheme as defined by the Collective Investment Schemes Sourcebook. The Fund is open-ended and issues Accumulation (Acc) and Income (Inc) units.

Manager: Aberforth Partners

The Fund is managed by Aberforth's investment team of six fund managers:

Sam Ford	Jeremy Hall
Euan Macdonald	Rob Scott Moncrieff
Peter Shaw	Christopher Watt

Further information on the investment team is available at www.aberforth.co.uk.

Benchmark: NSCI (XIC)

The Fund's primary investment universe is the Numis Smaller Companies Index (excluding Investment Companies). It is used as a target and comparator benchmark. The FTSE All-Share Index is used as a comparator benchmark when reporting on the Fund's performance. The NSCI (XIC) index is rebalanced every January and its profile at the date of this Factsheet was:

Number of companies	346
Total market value	£147bn
Largest constituent	£2.1bn
Largest constituent if index rebalanced at Factsheet date	£1.7bn

Key Fund information

£152m
80
75.0%
£153m
£304.29
£298.27
£204.83
£200.78
20 Mar 91
31 Dec 23

Fees & charges

Ongoing charges (at 31 Dec 22 & includes Manageme	0.83% nt fee)
Management fee	0.75%
Performance fee	None
Initial/exit charges	0%
Dealing spread	2.00%

Yield & distributions (Inc units)

Yield	3.4%
Interim distribution (paid 31 Aug 22)	362.3341p
Final distribution (paid 28 Feb 23)	337.1592p

Objective

The Fund's objective is to achieve a total return greater than that of the NSCI (XIC) over the long term by investing in a diversified portfolio of small UK quoted companies.

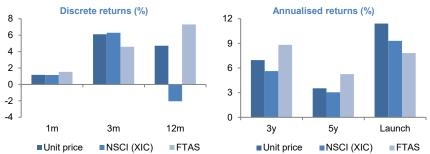
Investment style: Value

Aberforth are value investors who buy shares in companies that they calculate to be selling below their intrinsic value. This is determined through detailed financial and industrial analysis, combined with a valuation approach that focuses on both stockmarket and corporate worth.

Investment performance (annualised total returns)

Growth (%)	1m	3m	12m	Зу	5 y	Launch
Unit price	1.2	6.1	4.7	7.0	3.5	11.4
NSCI (XIC)	1.1	6.3	-2.1	5.6	3.0	9.3
FTAS	1.5	4.6	7.3	8.8	5.3	7.8

Notes: 1m & 3m returns not annualised; Launch date = 20 Mar 91; Unit price = Cancellation price of the Fund's Accumulation units; FTAS = FTSE All-Share Index.



Monthly investment commentary: February

Share prices continue to take their cue from interest rates and inflation data. The return of the 10 year US bond yield above 4% was a brake on the fast-paced start to 2023 for global equity markets. February was therefore marked by slower performance, with the FTSE All-Share rising 1.5%. Small caps rose modestly. The NSCI (XIC)'s 1.1% increase was led by value, which was to the Fund's benefit, and by its larger constituents, which was not. The Fund's gain was 1.2%.

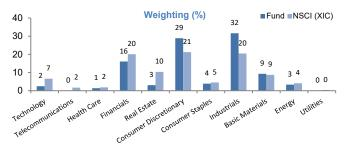
Recent weeks brought indications of a return of M&A appetite, following a quiet period for dealmaking. The portfolio benefited from <code>Hyve's</code> (exhibitions and conferences) disclosure of multiple takeover approaches from a US private equity party. The potential acquirer must announce a firm intention of an offer by the 21 March. Outwith the portfolio, and therefore to the detriment of relative performance, <code>Wood Group</code> (oil & gas support services) also revealed approaches from private equity. It is encouraging to see renewed validation for the value on offer within UK equities. Elsewhere, <code>SIG</code> (building products distribution) performed well. Its update in January had indicated resilient trading momentum, which coincides with a new CEO beginning his tenure.

Enquest (oil & gas) was the main loser in the month. Its full year trading update indicated a slower pace of deleveraging as a result of the cash payments for the North Sea windfall tax. **Redde Northgate** (van rental) also performed poorly, though on no specific news. Its shares had performed strongly in the fourth quarter of 2022 and through January.

Top 10 equity investments

Name	Activity	%
FirstGroup	Bus & rail operator	3.3
Wilmington	Business publishing & training	2.9
Morgan Advanced Materials	Manufacture of carbon & ceramic materials	2.8
Redde Northgate	Van rental	2.7
Centamin	Gold miner	2.3
Wincanton	Logistics	2.3
Rathbones Group	Private client fund manager	2.3
SIG	Specialist building products distributor	2.2
Just Group	Individually underwritten annuities	2.2
Senior	Aerospace & automotive engineering	2.1

Sector exposure



Dealing & pricing information

Dealings in the Fund normally take place every business day between 9.00am and the Valuation Point that day - usually 4.30pm. Orders may be placed by calling the Fund's Dealing Line on 0345 608 0940 or contacting Aberforth using the details in the Subscribe & contact section.

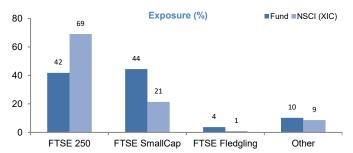
The dealing spread shown in the Fees & charges section is the difference between the Issue and Cancellation prices and reflects the underlying spread on the Fund's portfolio.

Data sources & calculations

All data supplied by Aberforth, except NSCI (XIC) data (from Numis/Paul Marsh and Elroy Dimson – London Business School) and FTSE data (from FTSE International Limited).

Performance returns are total returns after all expenses and assume reinvestment of dividends. Yield is based on the Fund's trailing 12 months' dividends. Active share is a measure of how the Fund's portfolio differs from the NSCI (XIC). Small companies are represented by the NSCI (XIC). Large companies are represented by the FTAS.

Size exposure



Standardised past performance

Discrete total return performance over 12 month periods to 31 December:

Growth (%)	2022	2021	2020	2019	2018
Unit price	-10.0	30.0	-15.1	27.0	-15.3
NSCI (XIC)	-17.9	21.9	-4.3	25.2	-15.3

Notes: the table above is updated on a calendar quarter basis in accordance with the Financial Conduct Authority's regulations; Unit price = Cancellation price of the Fund's Accumulation units.

Security codes & other information

	Acc units	Inc units	Other information	
SEDOL: 0007272		SEDOL: B2N9GS7	Launched: 20 Mar 91	
	ISIN: GB0000072727	ISIN: GB00B2N9GS70	Next year-end: 31 Dec 23	
	MEXID: HIUKSC	MEXID: HIUKSI	LEI: 213800ONHC5DGL7RPF30	

Subscribe & contact

If you wish to subscribe to this Factsheet, or have any queries regarding its content, please contact Aberforth's Investor Support team:

(T) 0131 220 0733 (E) investors@aberforth.co.uk

Risk warnings

Capital may be at risk as the value of investments may go down as well as up and is not guaranteed; therefore investors may not get back the amount originally invested. Past performance is not a guide to future performance, nor a reliable indicator of future results or performance.

Investments in shares of smaller companies are generally considered to carry a higher degree of risk as the market for their shares may be less liquid than that for shares of larger companies, making shares of smaller companies more difficult to buy and sell.

The performance of shares of smaller companies may be more volatile than the shares of larger companies over short time periods; therefore investors should regard such investments as long term.

There can be no guarantee that the investment objective of the Fund will be achieved or provide the returns sought by the Fund.

An investment in the Fund is only suitable for investors who are capable of evaluating the merits and risks of such an investment and who have sufficient resources to be able to bear any losses which may arise from such an investment (which may be equal to the whole amount invested). Such an investment should be regarded as long term in nature and complementary to existing investments in a range of other financial assets and should not form a major part of an investment portfolio.

The dealing spread of the Fund, which represents the difference between the buying and selling prices, will have an impact on the realisable value of any investment made in the Fund, particularly in the short term. To mitigate the impact of capital erosion, investors should regard investments in the Fund as long term.

Neither Aberforth Partners LLP or Aberforth Unit Trust Managers Limited provide retail investors with investment advice.

This document has been issued for information purposes only. It does not contain any investment recommendations or an invitation to invest in the Fund. Investors should seek advice from an authorised financial adviser prior to making investment decisions.

Aberforth Partners LLP and Aberforth Unit Trust Managers Limited are authorised & regulated by the Financial Conduct Authority in the UK.

FTSE® is a trade mark of the London Stock Exchange Group companies and is used by FTSE International Limited under licence. All rights in the FTSE indices and/or FTSE ratings vest in FTSE and/or its licensors. Neither FTSE nor its licensors accept any liability for any errors or omissions in the FTSE indices and/or FTSE ratings or underlying data and no party may rely on any FTSE indices, ratings and/or underlying data contained in this communication. No further distribution of FTSE data is permitted without FTSE's express written consent. FTSE does not promote, sponsor or endorse the content of this communication.